

## **BELDA COLLEGE**



## SUMMARY REPORT OF FEEDBACK COLLECTED FROM FACULTY

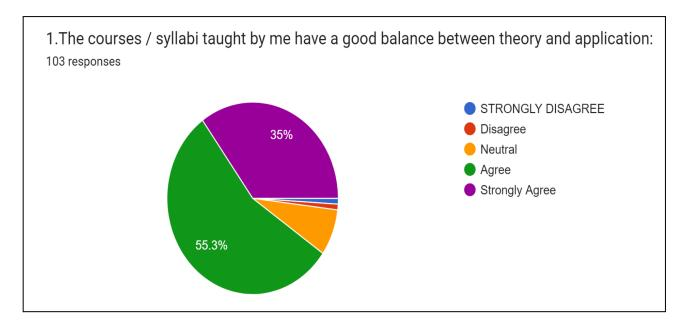
Prepared by:

The Internal Quality Assurance Cell (IQAC)

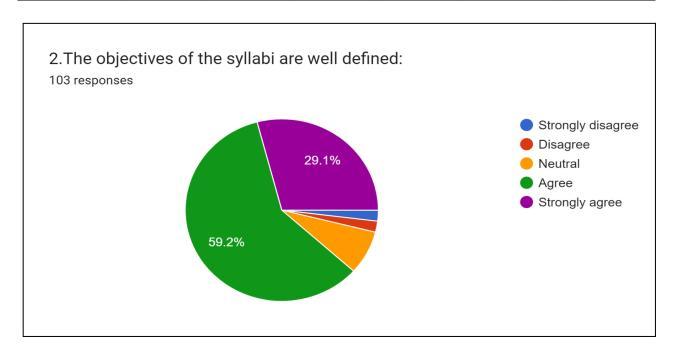
**Session: 2022-23** 

## FEEDBACK ANALYSIS: FACULTY TOTAL FEEDBACK RECEIVED: 103

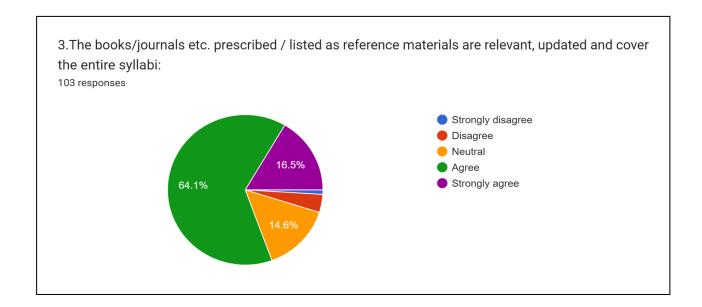
Category	Strongly Agree	Agree	Neutral	Disagree	Strongly disagree	Total
Frequency	36 (35%)	57 (55.3%)	8 (7.8%)	1 (1%)	1 (1%)	103 (100%)



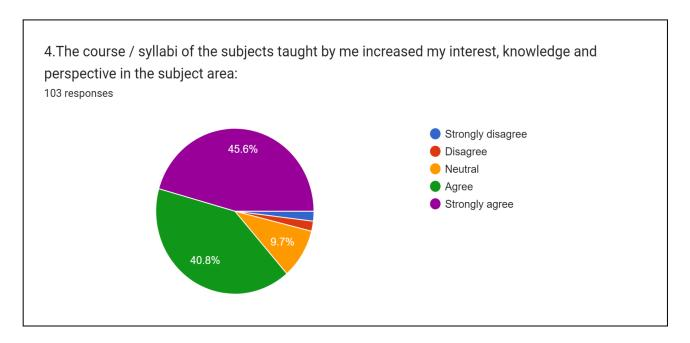
Category	Strongly Agree	Agree	Neutral	Disagree	Strongly disagree	Total
Frequency	30 (29.1%)	61 (59.2%)	8 (7.8%)	2 (1.9%)	2 (1.9%)	103 (100%)



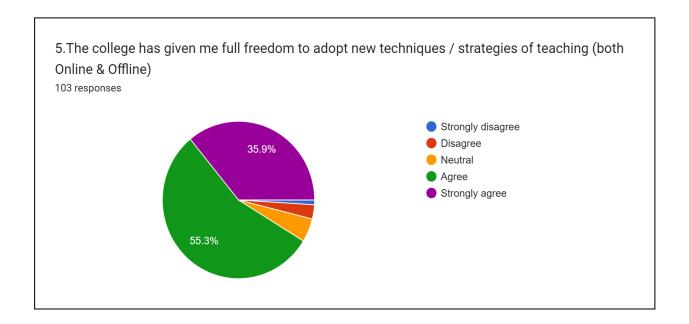
Category	Strongly Agree	Agree	Neutral	Disagree	Strongly disagree	Total
Frequency	17 (16.5%)	66 (64.1%)	15 (14.6%)	2 (1.9%)	2 (1.9%)	103 (100%)



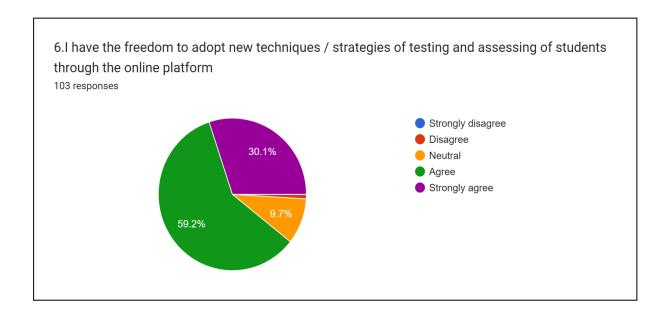
Category	Strongly Agree	Agree	Neutral	Disagree	Strongly disagree	Total
Frequency	47 (45.6%)	42 (40.8%)	10 (9.7%)	2 (1.9%)	2 (1.9%)	103 (100%)



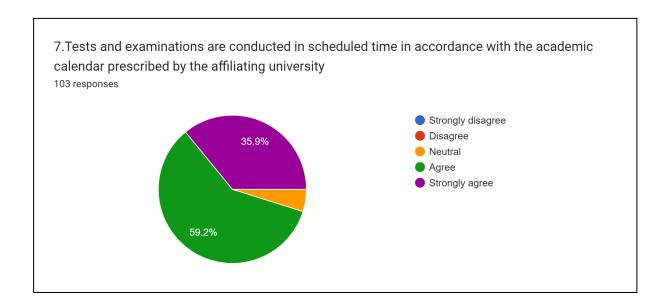
Category	Strongly Agree	Agree	Neutral	Disagree	Strongly disagree	Total
Frequency	37 (35.9%)	57 (55.3%)	5 (4.9%)	3 (2.9%)	1 (1%)	103 (100%)



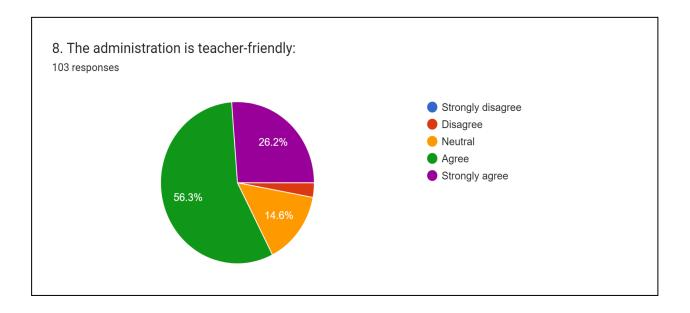
Category	Strongly Agree	Agree	Neutral	Disagree	Strongly disagree	Total
Frequency	31(30.1%)	61 (59.2%)	10 (9.7%)	1 (1%)	ı	103 (100%)



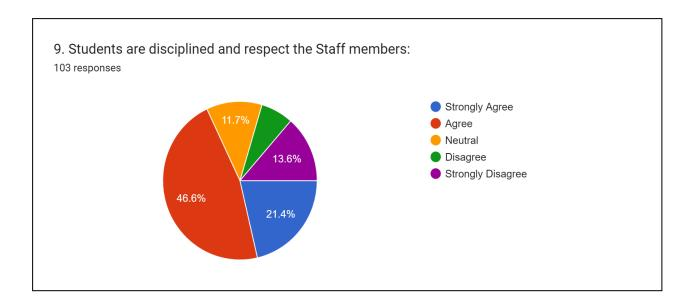
Category	Strongly Agree	Agree	Neutral	Disagree	Strongly disagree	Total
Frequency	37 (35.9%)	61 (59.2%)	5 (4.9%)	1	-	103 (100%)



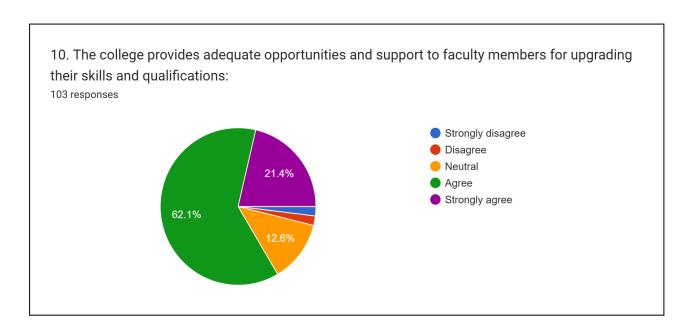
Category	Strongly Agree	Agree	Neutral	Disagree	Strongly disagree	Total
Frequency	27 (26.2%)	58 (56.3%)	15 (14.6%)	3 (2.9%)	I	103 (100%)



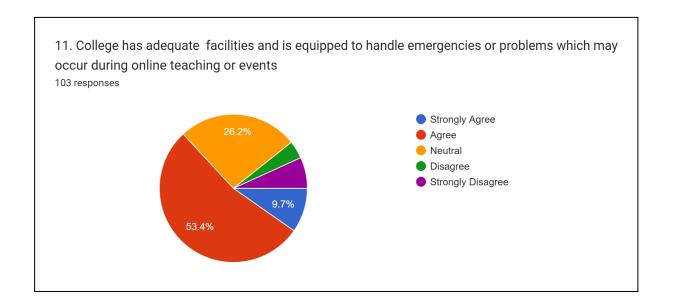
Category	Strongly Agree	Agree	Neutral	Disagree	Strongly disagree	Total
Frequency	22 (21.4%)	48 (46.6%)	12 (11.7%)	7 (6.8%)	14 (13.6%)	103 (100%)



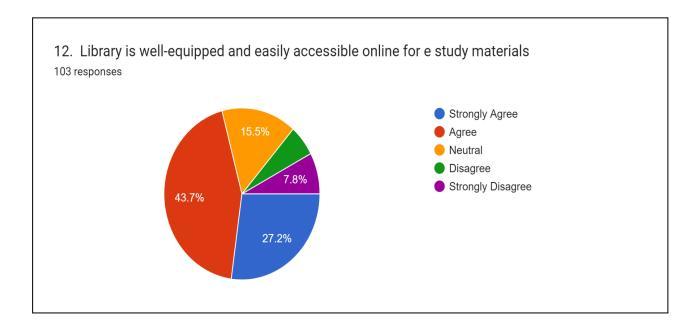
Category	Strongly Agree	Agree	Neutral	Disagree	Strongly disagree	Total
Frequency	22 (21.4%)	64 (62.1%)	13 (12.6%)	2 (1.9%)	2 (1.9%)	103 (100%)



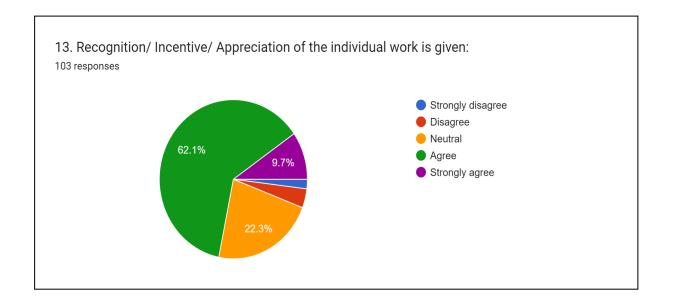
Category	Strongly Agree	Agree	Neutral	Disagree	Strongly disagree	Total
Frequency	10 (9.7%)	55 (53.4%)	27 (26.2%)	4 (3.9%)	7 (6.8%)	103 (100%)



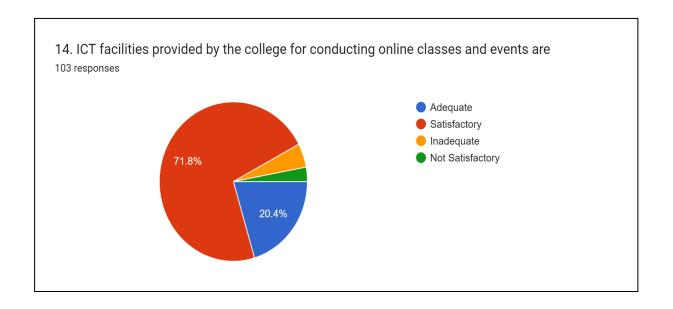
Category	Strongly Agree	Agree	Neutral	Disagree	Strongly disagree	Total
Frequency	28 (27.2%)	45 (43.7%)	16 (15.5%)	6 (5.8%)	8 (7.8%)	103 (100%)



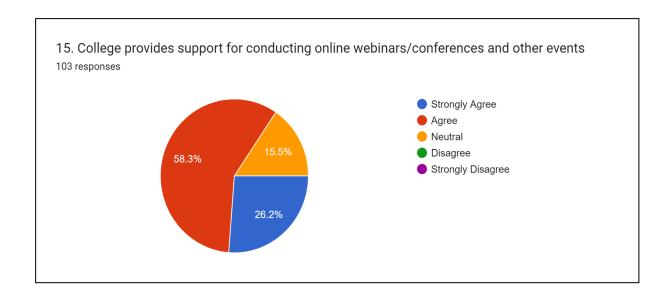
Category	Strongly Agree	Agree	Neutral	Disagree	Strongly disagree	Total
Frequency	10 (9.7%)	64 (62.1%)	23 (22.3%)	4 (3.9%)	2 (1.9%)	103 (100%)



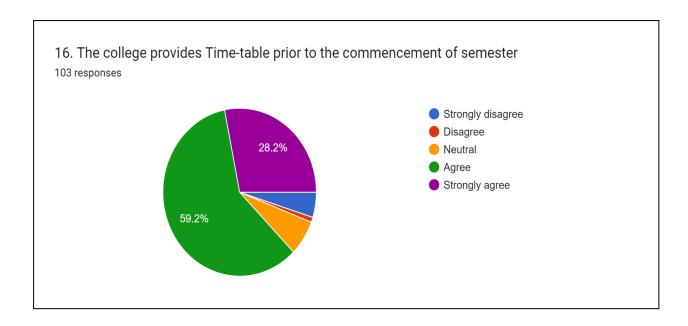
Category	Adequate	Satisfactory	Inadequate	Not satisfactory	Total
Frequency	21 (20.4%)	74 (71.8%)	5 (4.9%)	3 (2.9%)	103 (100%)



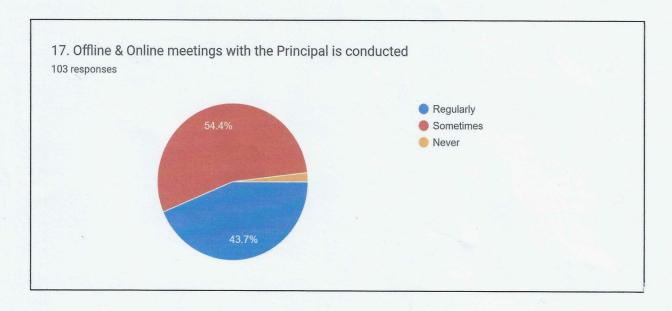
Category	Strongly Agree	Agree	Neutral	Disagree	Strongly disagree	Total
Frequency	27 (26.2%)	60 (58.3%)	16 (15.5%)	-	_	103 (100%)



Category	Strongly Agree	Agree	Neutral	Disagree	Strongly disagree	Total
Frequency	29 (28.2%)	61 (59.2%)	7 (6.8%)	1 (1%)	5 (4.9%)	103 (100%)



Category	Regularly	Sometimes	Never	Total	
Frequency	45 (43.7%)	56 (54.4%)	2 (1.9%)	103 (100%)	



Robarna

Dr Rakhi Day Sharma Co-ordinator, IQAC Belda College Paschim Medinipur

Internal Quarty France Cell (IQAC)

France Rege

Paschan Medinipur



Dr Chandrasekhar Hajra
Principal & Chairperson, IQAC
Belda College
Paschim Medinipur

Principal & Chairperson Internal Quality Assurance Cell (IQAC) Belda College Paschim Medinipur